

PAN91250 1/4 HP Utility Pump

- Energy efficient 1/4 HP split capacitor motor. Lower amp draw, runs cooler, lasts longer.
- Reinforced thermoplastic pump base and housing for durability.
- Hermetically sealed, oil cooled motor for long pump life.
- Non-clogging reinforced thermoplastic impeller.
- 1-1/4" NPT discharge, 3/4" garden hose adapter included.
- Handles up to 1/8" solids.
- Motor is thermally protected with automatic reset thermal protector.
- Stainless steel motor shaft
- Carbon/ceramic stainless steel mechanical shaft seal.
- Upper and lower permanently lubricated ball bearings.
- Stainless steel fasteners
- Bottom screen removes easily for cleaning.
- Acceptable for indoor or outdoor use.
- Compact, lightweight design is easily portable.
- Every unit is 100% pressure tested.

1800 GPH 3 Year Warranty



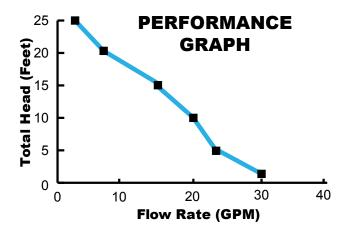
GPANELLI

PAN91250 1/4 HP Utility Pump

Motor Specifications				
Horsepower	1/4 HP			
Voltage	120			
Amps	3.8			
Hertz	60 Hz			
Phase	Single			
RPM	3450 RPM			
Motor Type	Permanent Split Capacitor (PSC)			
Insulation	Class A			
Circuit Requirements	15 amp (min) individual circuit			
Duty Rating	Continuous*			
Shaft Seal	Carbon/ceramic and stainless steel			
Motor Shaft	Stainless Steel			
Upper Motor Bearing	Ball Bearing			
Lower Motor Bearing	Ball Bearing			
Cooling	Oil cooled			
Motor Protection	Auto reset thermal overload protector			

*For continuous operation, the water depth must be at least 6" to prevent the motor from overheating.

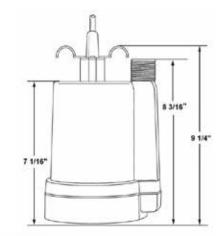
Pump Specifications				
Discharge Size	1-1/4" NPT & 3/4" Garden hose thread			
Cord Length	10′			
Cord Type	SJTW, UL listed, 3-wire, 18 gauge			
Pump Housing	Reinforced Thermoplastic			
Pump Base	Reinforced Thermoplastic			
Impeller Material	Reinforced Thermoplastic			
Impeller Type	Non-clogging			
Gasket	Buna-N			
Solids Handling	1/8" spherical			
Liquid Temp. Range	32°- 120° F			
Operation	Non-automatic			
Fasteners	Stainless steel			
Max Flow Rate	30 Gallons per minute			
Maximum Head	25 feet			
Max Pressure	10.8 psi			
Weight	10 lbs			

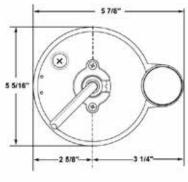


PERFORMANCE CHART

Head	0 ft.	5 ft.	10 ft.	15 ft.	20 ft.	25 ft.
GPM	30	22	20	16	9	2
GPH	1800	1320	1200	960	540	120

Dimensions







Panelli Pump 45 Maryland Avenue East Saint Paul, MN 55117 1-800-495-9278